

Journal of Pharmacognosy and Phytochemistry Available online at www.phytojournal.com



E-ISSN: 2278-4136 P-ISSN: 2349-8234

www.phytojournal.com JPP 2020; 9(4): 978-982 Received: 16-05-2020 Accepted: 18-06-2020

Anandhi S

Research Scholar, Department of Plant Protection, Anbil Dharmalingam Agricultural College and Research Institute, TNAU, Tiruchirapalli, Tamil Nadu, India

Saminathan VR

Associate Professor (Agricultural Entomology), Department of Plant Protection, Horticultural College and Research Institute for Women, TNAU, Tiruchirapalli, Tamil Nadu, India

Yasotha P

Assistant Professor (Agricultural Entomology), Department of Plant Protection, Anbil Dharmalingam Agricultural College and Research Institute, TNAU, Tiruchirapalli, Tamil Nadu, India

Sharavanan PT

Assistant Professor (Plant Pathology), Department of Plant Protection, Anbil Dharmalingam Agricultural College and Research Institute, TNAU, Tiruchirapalli, Tamil Nadu, India

Venugopal Rajanbabu

Assistant Professor (BioTechnology), Department of Plant Breeding and Genetics, Anbil Dharmalingam Agricultural College and Research Institute, TNAU, Tiruchirapalli, Tamil Nadu, India

Corresponding Author: Anandhi S Research Scholar, Department of Plant Protection, Anbil Dharmalingam Agricultural College and Research Institute, TNAU, Tiruchirapalli, Tamil Nadu, India

Seasonal dynamics and spatial distribution of fall armyworm Spodoptera frugiperda (J.E. Smith) on Maize (Zea mays L.) in Cauvery Delta Zone

Anandhi S, Saminathan VR, Yasotha P, Sharavanan PT and Venugopal Rajanbabu

Abstract

Maize (*Zea mays*; Poaceae) is an important stable food (17%) and fodder crop (61%) next to rice and wheat. To study the seasonal variations and spatial distributions of fall armyworm *Spodoptera frugiperda* (J. E. Smith) on maize in Cauvery Delta Zone, random survey was made during 2019 -2020 at *kharif* and *rabi* seasons at six locations. The larval population was maximum during *kharif* (0.99 to 3.66 larvae per plant) compared to *rabi* (0.66 to 2.60 larvae per plant) in all the locations. Among six various locations, maximum population was recorded at Devanur (0.91 to 3.66 larvae per plant) during *kharif* and at Veppanthattai (0.90 to 2.60 larvae per plant) during *rabi* season.27th Standard Mean Week (3.13 to 3.66 larvae per plant) during *rabi* recorded the maximum larval population.

Keywords: Fall armyworm, maize, seasonal variation, fortnight, SMW

Introduction

Maize (Zea mays L.) is known as "queen of cereal" as it has the highest production among the cereals (Parihar et al., 2011)^[11]. Fall armyworm (FAW) Spodoptera frugiperda (J. E. Smith) (Lepidoptera: Noctuidae), is an invasive alien pest that attacks mainly maize crop (Andrews, 1980) ^[2]. This polyphagous pest damages around 80 species such as rice, maize, sorghum, beans and cotton (Abrahams et al., 2017; Day et al., 2017)^[2, 4]. They can migrate over 500km before oviposition (Prasanna et al., 2018)^[13]. They mainly feed on leaf whorls, tassels, ears and cobs of maize, resulting in total yield loss occasionally (Sarmento et al., 2002) [19]. According to the recent studies, fall armyworm can cause yield losses ranging from 8.3 to 20.6 million tonnes of maize per year in absence of management practices (Day et al., 2017)^[4]. It is native to America and first reported in West Africa in late 2016 as invasive pest (Goergen et al., 2016)^[6] and later in Sub-Saharan Africa. Recent reports confirmed the occurrence of fall armyworm in 44 countries in Africa (Rwomushna et al., 2018) [17]. In India, it was first reported on maize from Shivamogga district (Karnataka) during May-June, 2018 (Sharanabasappa et al., 2018)^[19]. The first report of FAW in Tamilnadu was on August, 2018 in Karur district (The Hindu, 2018). In an area, the population size and the severity of damage caused is influenced mainly by the environmental factors (Becker, 1974)^[3]. So understanding the seasonal variation of the pest in different locations is crucial in developing management techniques. Effect of weather factors and seasonal variations on the crop pests was earlier studied by many workers (Rote and Puri, 1991; Saminathan et al., 2001) ^[16, 18]. As FAW is a new pest to Tamil Nadu, we must know the impact of seasons and locations on the population dynamics of this pest.

Materials and Methods

The quantitative pest data on seasonal abundance of *S. frugiperda* were collected from the farmer's holdings at the following six locations of Cauvery Delta Zone during *kharif*(July 2019 to September 2019) and *rabi* seasons (October 2019 to January 2020). Total larval population in the whole plant was recorded.

The incidence was recorded from 27th Standard Mean Week (SMW) to 39th SMW (July first fortnight to September second fortnight) for *kharif* and from 43rd SMW to 3rd SMW (October second fortnight to January second fortnight) for *rabi* seasons. In each location, random survey was made and observations were recorded at fortnightly intervals on 10 randomly selected plants in the field by following "W" pattern in zigzag manner (Prasanna *et al.*, 2018) ^[13]. All the open leaves and whorls of selected plants were observed thoroughly and larvae found were

recorded. In all the locations, fields which were maintained free of chemical pesticide were selected for survey. Data on abiotic factors such as maximum and minimum temperature and rainfall were collected from NASA ARC POWER^[9] website for the different locations of Cauvery delta zone and relationship between pest incidence weather parameters were analysed.

Village	Latitude	Longitude	
Devanur	11.167 ⁰ N	79.193 ⁰ E	
Kuvagam	11.282 ⁰ N	79.284 ⁰ E	
Sendurai	11.143 ⁰ N	79.617 ⁰ E	
Sengunam	11.164 ⁰ N	78.542 ⁰ E	
Vallikandapuram	11.319 ⁰ N	78.919 ⁰ E	
Veppanthattai	11.226 ⁰ N	78.226 ⁰ N	

Results and Discussion

The results pertaining to seasonal dynamics of S. frugiperda indicates that incidence was mostly depends on weather parameters and not much variation in larval population was observed among different surveyed locations. Average larval population was higher during kharif (1.02 to 3.36 larvae per plant) compared to rabi (0.82 to 2.28 larvae per plant) in all the locations. This is in line with the findings of Rojas et al. (2004) ^[15] who reported that peak activity of S. frugiperda was observed during June to September.Increased temperature during kharif season might have favoured the higher photosynthetic rate of maize which in turn favoured the continuous and abundant food supply to S. frugiperda. During kharif, the FAW larval population was maximum during first fortnight of July 2019 ie 27th SMW (3.13 to 3.36 larvae per plant) and minimum during second fortnight of September 2019 *ie* 39th SMW (0.90 to 1.21 larvae per plant) in various locations (Table 1).During rabi, population was maximum during first fortnight of November ie 45th SMW (2.10 to 2.60 larvae per plant) which gradually decreased and reached the minimum during second fortnight of January ie 3rd SMW (1.00 1.19 larvae per plant) in various locations (Table 2). Higher rainfall distribution during rabi has great influence on the S. frugiperda population. These results agree with those of Mitchell et al. (1991)^[8] who reported that in the tropics, S. frugiperda populations have a tendency to vary with seasonal changes in rainfall. Pair et al. (1986) [10] reported that the availability and amounts of susceptible stages of maize as the most important reason decide the magnitude of S. frugiperda populations. As maize is a C4 plant, increased rain fall with reduced temperature might have led to slower crop growth and water saturation in soil. This might have resulted in unavailability of enough food continuously and unfavourable soil condition for pupation during rabi season. Waddill et al. (1981) [20] reported that heavy and light rainfall kill significant number of early instar of FAW which reduced the adult population.

Our study was conducted in a relatively small region and factors such as temperature and rainfall are expected to be quite similar and therefore not much differences in the population of *S. frugiperda* was observed among different locations. Considering the geographic quantitative variations, at Devanur, larval population ranged between 0.91 to 3.66 larvae per plant. The highest FAW population of 3.66 larva per plant was recorded on 27th SMW (July 1st fortnight) when

average atmospheric maximum and minimum temperatures were 39.5° C and 27.1° C and gradually decreased to 0.91 larvae per plant on 43^{rd} SWM (Oct 2^{nd} fortnight), when average atmospheric maximum temperature and minimum temperature reached to 31.8° C and 26.1° C with maximum rainfall of 105.4mm (Fig. 1). But Priyanka *et al.* (2019) ^[14] reported the maximum trap catches of *Helicoverpa armigera* in redgram field during 2nd SMW and 52nd SMW. This is mainly because *H. armigera* attacks the reproductive phase of redgram which falls during above period. Similarly, peak occurrence of lepidopteran pest *Hendicasis duplifascialis* was noticed during first fortnight of November (Pirithiraj *et al.*, 2020) ^[12].

At Kuvagam, the highest FAW larval population of 3.21 larva per plant was recorded on 27th SMW (July 1st fortnight) when average atmospheric maximum and minimum temperatures were 39.4°C and 27.3°C and declined to 0.91 larvae per plant during 43rd SMW (Oct 2nd fortnight), when average temperature atmospheric maximum and minimum temperature were 32.4 °C and 26.5°C and 107.6 mm rainfall (Fig. 2). At Sendurai, the highest population of 3.66 larva per plant was recorded on 27th SMW (July 1st fortnight) when mean atmospheric maximum and minimum temperature was 39.6°c and 26.9°c and declined to 0.60 larva per plant on 43rd SWM (Oct 1st fortnight), when avarage atmospheric maximum temperature and minimum temperature (35.4°C and 25.6°C) and rainfall was 134.4 mm (Fig. 3).

At Sengunam highest FAW population of 3.66 larva per plant was recorded on 27th SMW (July 1st fortnight) when mean atmospheric maximum and minimum temperatures were 39.5°C and 27.1°C and declined and reached minimum of $0.80\ larva \ per \ plant \ during \ 43^{rd}\ SMW$ (Oct second fortnight), when average atmospheric maximum temperature and minimum temperatures were 34.5°C and 25.6°C with 124.3 mm rainfall (Fig. 4). Pair et al. (1986) ^[10] attributed the lower temperature as reason for less incidence of S. frugiperda. Larval population at Vallikandapuram was highest (3.66 larva per plant) during 27th SMW (July first fortnight) when mean atmospheric maximum and minimum temperatures were 39.5°C and 27.1 °C) and reached the minimum of 0.84 larva per plant during 43rd SWM (Oct second fort night), when average atmospheric maximum temperature and minimum temperature were 34.5 °C and 25.6.1°C with 128.3 mm rainfall (Fig. 5). At Veppanthattai, highest FAW population of 3.35 larva per plant was recorded during 27th SMW (July first fortnight) when mean atmospheric maximum and minimum temperatures were 39.5°C and 26.9°C and declined continuously and reached the minimum of 0.90 larvae per plant during 43rd SMW (Oct second fortnight), when average atmospheric maximum and minimum temperatures were 30.2°C and 26.1°C with 110.4 mm rainfall (Fig. 6). Slight variation in the S. frugiperda larval population among the different locations was observed which can be attributed to the variation in weather factors like temperatures and rainfall among the locations. Mahalingam et al. (2003) ^[7] found that change in temperature as reason for variation in trap catches of Spodoptera litura. It is concluded that understanding the population variation due to season and climate will be much helpful in formulating management strategies for the invasive pest like S. frugiperda.

Table 1: Seasonal incidence of S. frugiferda on Maize during kharif 2019-2020 in Cauvery Delta Zone

S. N	Fort night	SMW	Larval population (No. per plant*)						
			Devanur	Kuvagam	Sendurai	Sengunam	Valliankandaputram	Veppanthattai	Average
1	July I	27 th	3.66	3.21	3.13	3.26	3.54	3.35	3.36
2	July II	29 th	2.11	2.43	2.32	2.17	2.43	2.39	2.31
3	Aug 1	33 rd	1.22	1.43	1.31	1.26	1.43	1.21	1.31
4	Aug II	35 th	1.45	1.29	1.61	1.04	1.21	1.32	1.32
5	Sep I	37 th	1.23	1.21	1.39	1.23	1.04	1.04	1.19
6	Sep II	39 th	1.01	0.99	0.91	1.21	1.00	1.00	1.02
	610 1								

*Mean of 10 plants

Table 2: Seasonal incidence of S. frugiferda in Maize during rabi 2019-2020 in Cauvery Delta Zone

S N	Fort night	SMW	Larval population (No. per plant*)						
S. N			Devanur	Kuvagam	Sendurai	Sengunam	Valliankandapuram	Veppanthattai	Average
1.	Oct II	43 rd	0.91	0.89	0.60	0.83	0.81	0.90	0.82
2.	Nov I	45 th	2.12	2.10	2.30	2.54	2.01	2.60	2.28
3.	Nov II	47 th	1.73	1.82	1.72	1.53	1.72	1.74	1.71
4.	Dec I	49 th	1.54	1.52	1.94	1.82	1.51	1.85	1.70
5.	Dec II	51 rd	1.90	1.92	1.50	1.61	1.84	1.58	1.73
6.	Jan 1	1 rd	1.21	1.21	1.16	1.00	1.1	1.10	1.13
7.	Jan II	3 rd	1.19	1.1	1.00	1.00	1.1	1.00	1.07

*Mean of 10 plants

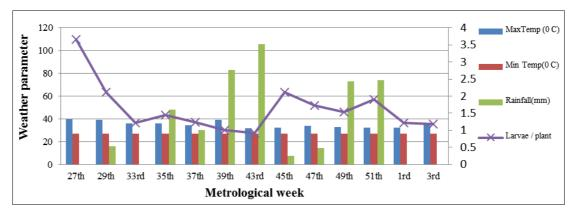


Fig 1: Seasonal dynamics of S. frugiperda in Devanur village

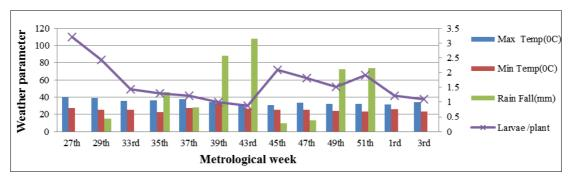


Fig 2: Seasonal dynamics of S. frugiperda in Kuvagam village

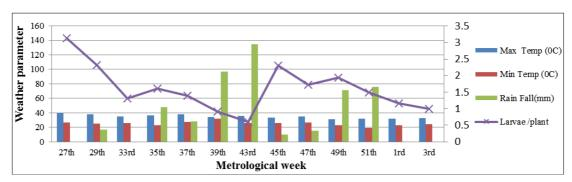


Fig 3: Seasonal dynamics of S. frugiperda in Sendurai village

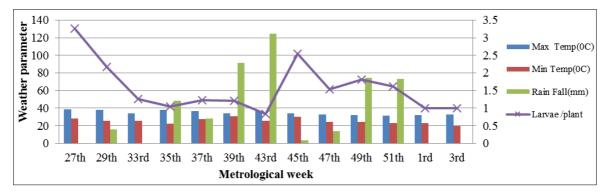


Fig 4: Seasonal dynamics of S. frugiperda in Sengunam village

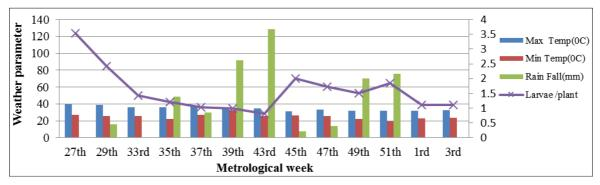


Fig 5: Seasonal dynamics of S. frugiperda in Vallikandapuram village

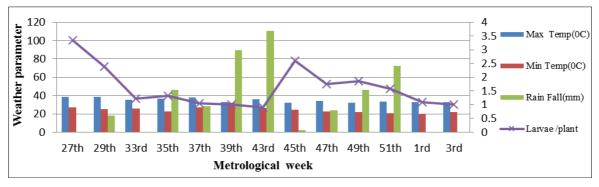


Fig 6: Seasonal dynamics of S. frugiperda in Veppanthattai block

Acknowledgement

We are thankful to the Department of Plant Protection, ADAC&RI, Trichy for the timely help in conducting this study. This study is a part of M.Sc. thesis of the first author.

References

- 1. Abrahams P, Bateman M, Beale T, Clottey V, Cock M, Colmenarez Y*et al.* Fall Armyworm: Impacts and implications for Africa. CABI, UK, 2017, 23-25.
- 2. Andrews KL. The whorlworm, *Spodoptera frugiperda*, in Central America and neighboring Area. The Florida Entomologist.1980; 63(4):456-467.
- 3. Becker PC. Pest of ornamental plants. Ministry of Agriculture Fisheries and Food, London, 1974, 25-29.
- Day R, Abrahams P, Bateman M, Beale T, Clottey V, Cock M *et al.* Fall Armyworm: Impacts and Implication for Africa. Outlooks on Pest Management. 2017; 28(5):196-201.
- De Almeida SarmentoR, De Souza AguiarRW, Vieira SMJ, De Oliveira HG, Holtz AM. Biology review, occurrence and control of *Spodoptera frugiperda* (Lepidoptera: Noctuidae) in corn in Brazil. Journal of BioScience. 2002; 18:41-48.

- 6. Goergen G, Kumar PL, Sankung SB, Togola A, Tamò M. First report of outbreaks of the fall armyworm *Spodoptera frugiperda* (JE Smith) (Lepidoptera, Noctuidae), a new alien invasive pest in West and Central Africa. Plos one. 2016; 11(10).
- Mahalingam CA, Saminathan VR, Venkatesan S. Impact of weather parameters on the pheromone trap catches of *Spodoptera litura* (Fab.). Indian Journal of Agricultural Science. 2003;73(8):438-40.
- 8. Mitchell ER, Mcneil JN, Westbrook JK, Silvain JF, Lalanne-cassou B, Chalfant RB *et al.* Seasonal periodicity of fall armyworm, (Lepidoptera: Noctuidae) in the Caribbean basin and northward to Canada. Journal of Entomological Science. 1991; 26:39-50.
- Nasa Power. 2020. http:// power. Larc. Nasa. Gov/. 27 March, 2020.
- Pair SD, Raulston JR, Sparks AN, Westbrook JK, Douce GK. Fall armyworm distribution and population dynamics in the southeastern states. Florida Entomolosit. 1986; 69:468-487.
- 11. Parihar CM, Jat SL, Singh AK, Kumar RS, Hooda KS, Singh DK. Maize production technologies in India, 2011.
- 12. Pirithiraj U, Soundararajan RP, Gailce Leo Justin C, Lakshmanan V. Influence of abiotic factors on major

insect and mite pests of jasmine, *Jasminum sambac* L. Journal of Entomology and Zoology studies. 2020; 8(3):680-684.

- 13. Prasanna BM, Huesing JE, Eddy R, Peschke VM. Fall armyworm in Africa: A guide for integrated pest management, 2018.
- Priyanka SL, Saminathan VR, Sithanantham S, Ambethgar V, Manivannan N. Studies on influence of weather parameters on of Pod Borer, *Helicoverpa armigera* (Hubner) in Redgram [*Cajanus cajan* (L.) Millsp.] Ecosystem. Research explorer. 2018; 6(17):60-66.
- 15. Rojas JC, Virgen A, Malo EA. Seasonal and nocturnal flight activity of *Spodoptera frugiperda* males (Lepidoptera: Noctuidae) monitored by pheromone traps in the coast of Chiapas, Mexico. Florida Entomologist.2004; 87(4):496-503.
- 16. Rote NB, Puri N. Population dynamics of whitefly, *Bemisia tabaci* on cotton and its relationship with weather parameters. Journal of Cotton Research Development. 1991; 5:181-189.
- 17. Rwomushana I, Bateman M, Beale T, Beseh P, Cameron K, Chiluba M *et al.* Fall armyworm: impacts and implication for Africa, CABI, UK, 2018.
- 18. Saminathan VR, Jayaraj S, Regupathy A. Studies on the influence of major weather factors on the incidence of gram caterpillar *Helicoverpa armigera* (Hubner) and *Amrasca devastans* (Distant) on cotton. Proceedings of the national symposium on pest management strategies: Current trends and future prospects. Entomological research institute, Loyala College, Chennai, 2001.
- Sharanabasappa, Kalleshwaraswamy CM, Asokan R, Mahadevaswamy HM, Maruthi MS, Pavithra B *et al.* First report of the Fall armyworm *Spodoptera frugiperda* (J. E. Smith) (Lepidoptera: Noctuidae), an alien invasive pest in India. Pest Management in Horticultural Ecosystem. 2018; 24(1):23-29.
- Waddill VH, Mitchell ER, Denton WH, Poe SL, Schuster DJ. Seasonal abundance of the fall armyworm and velvetbean caterpillar (Lepidoptera: Noctuidae) at four locations in Florida. Florida Entomologist. 1982; 1:350-354