

Journal of Pharmacognosy and Phytochemistry

Available online at www.phytojournal.com



E-ISSN: 2278-4136 P-ISSN: 2349-8234 JPP 2019; 8(3): 1820-1824 Received: 20-03-2019 Accepted: 25-04-2019

Janani P

- 1. Horticultural College and Research Institute, Department of Spices and Plantation Crops ,Tamil Nadu Agricultural University, Coimbatore, Tamil Nadu, India
- 2. ICAR-Central Potato Research Station, Shillong, Meghalaya, India

Kumar N

Tamil Nadu Agricultural University, Coimbatore, Tamil Nadu, India

V Jegadeeswari

Horticultural College and Research Institute, Department of Spices and Plantation Crops Tamil Nadu Agricultural University, Coimbatore, Tamil Nadu, India

Correspondence Janani P

- 1. Horticultural College and Research Institute, Department of Spices and Plantation Crops ,Tamil Nadu Agricultural University, Coimbatore, Tamil Nadu, India
- 2. ICAR-Central Potato Research Station, Shillong, Meghalaya, India

Effect of water deficit on physiological and biochemical responses in cocoa (*Theobroma cacao* L.) clones

Janani P, Kumar N and V Jegadeeswari

Abstract

The present pot culture study on the effect of water stress on physiological and biochemical characteristics of twenty cocoa genotypes was taken up with two irrigation regimes (100% FC and 50% FC) under glasshouse condition. The results revealed that irrigation at 50 % field capacity showed an inhibitory effect on overall growth characteristics of all genotypes and the changes in leaf epicuticular wax, chlorophyll content and NRase, phenol, and proline accumulations. Based on the biochemical changes observed between the genotypes in two irrigation regimes revealed that VTLCH 3 and VTLCH 4 were grouped as tolerant genotypes.

Keywords: Cocoa, drought, antioxidant enzymes, chlorophyll content

Introduction

Cocoa (Theobroma cacao L.) is an important plantation in the current horticulture scenario and it is grown in tropical regions of the world to produce beans which are used for the manufacture of chocolate and other confectioneries. Cocoa is an introduced crop in India during 1798 (Ratnam, 1961)^[29], and it is cultivated as a rainfed mixed crop in palm based cropping systems in traditional areas of Kerala and Karnataka (Balasimha, 1987)^[5]. Cocoa is widely cultivated as an irrigated intercrop under coconut and oil palm in non- traditional areas of Tamil Nadu and Andhra Pradesh. Several environmental factors control the growth of cocoa. Flowering, flushing and expansion of the leaves were influenced by the temperature (Sale, 1968 and 1969)^[32, 33] humidity and soil moisture (Sale, 1970)^[34]. The cocoa tree needs a high, well-distributed rain, possibly with a short dry period to stimulate flowering. In recent decades, cocoa productivity is very low due to high climate variability such as higher temperatures, decrease in rainfall and shorter rainy seasons (Brou, 2005)^[9]. Cocoa is intolerant to drought (Mohdrazi et al., 1992; Wood and Loss, 2001)^[23, 36] and this situation warrants the identification of cocoa varieties/clones for drought tolerance along with high yield. Cultivation of drought tolerant genotypes is one of the most sustainable ways to reduce the impacts of marginal rainfall and prolonged dry periods on cocoa production and productivity.

Physiological response to drought stress is characterized by a reduction in water content, diminished leaf water potential, loss of turgor, closure of stomata and cessation of cell enlargement and growth. Farooq et al (2009) [12] reported that drought stress inhibits the growth of the plant and causes oxidative and cellular damage. Various morphological adaptations for drought tolerance include reduction of leaf area, leaf rolling, presence of hairiness, epicuticular wax deposition, vigorous root system etc. Deposition of epicuticular wax on the leaf has often been suggested as valid criteria for the selection of drought tolerant genotypes. In cocoa, water stress damages the photosynthetic apparatus, thereby influencing chlorophyll content and photosynthesis. Therefore chlorophyll content and chlorophyll stability index were used to detect drought tolerance (Ravindran and Menon, 1982)^[30]. The accumulation of compatible osmolytes such as proline, which acts as enzyme protectant and free radical scavenger, is considered an important parameter for selection of crop varieties for drought tolerance (Sharma and Aravind Kumar, 1991)^[35]. Faghani Elham et al. (2012)^[11] suggested that the deposition of epicuticular wax on the leaf has often used as valid criteria for the selection of drought tolerant genotypes. Phenolic compounds such as phenolic acid, anthocyanin, and flavonoids reduce ROS and prevent cell damage (Hatier and Gould, 2008) ^[16]. The activity of nitrate reductase is associated with a metabolic and physiological status of plants and can be used as a biomarker of plant stress including drought. Therefore, the aim of the present study was to identify drought tolerant genotypes on the basis of physiological and Biochemical factors and to evaluate the existence of genotypic variability at the initial growth phase.

Materials and Methods

Vegetative multiplied five months old cocoa clones (10 high vielding plus trees TNAUCC 1 to TNAUCC 10 besides the 7 KAU clones CCRP 1 to CCRP 5 and 5 Vittal clones VTLCC1, VTLCH-1 to VTLCH-4) were planted in pots under the protected condition at Tamil Nadu Agricultural University, Coimbatore. The treatments were imposed with two irrigation levels 100 % field capacity and 50 % field capacity (gravimetric method), when the first flush started growing at 15 days after transplanting. The experiment was laid out in a completely factorial randomized block design with four replications. All the analyses were performed 30 days after stress imposition. Chlorophyll content in the leaf was determined using a chlorophyll meter (SPAD 502) and the data were recorded as described by Peng et al. (1996)^[28]. The chlorophyll stability index (CSI) was determined using the Koloyereas method (1958) ^[19]. The wax content was determined by a modification of the colorimetric method described by Ebercon et al. (1977) ^[10]. The nitrate reductase activity in the leaves was determined according to the method of Nicholas et al. (1976) [26]. Estimation of total phenols content by the method of Folin ciocalteau reagent described by Bray and Thrope, 1954 [8]. The proline content in the leaves was estimated by the method of Bates et al. (1973)^[6]. The collected data were subjected to statistical analysis of their significance (Panse and Sukthme, 1961)^[27].

Results and Discussion

Performance of twenty cocoa genotypes for physiological and biochemical parameters under 50% and 100% Field capacity are presented in Table 1 and 2. High significant differences were recorded for all the parameters among the genotypes, water regimes and their interactions except for chlorophyll index which recorded non-significant differences among the genotype and irrigation regime interaction. ures 1, 2, 3 and 4 illustrate the relationships between the various physiological and biochemical parameters under stress and optimal conditions. Under optimum conditions, five clones VTLCH 4, VTLCH 3, CCRP 1, CCRP 2 and VTLCC 1 recorded a higher rate of chlorophyll index (40.74, 39.56, 38.05, 36.86 and 36.32) and remained on par with each other. When subjected to 50% field capacity chlorophyll index significantly decreased (32.42) as compared to 100 % field capacity (37.36). Reduction in SPAD values under drought shows that the drought stress blemishes the chlorophyll content through an internal modification in the thylakoid membrane. Similar to this finding, Ghaffari et al. (2012)^[13] stated that the tolerant sunflower line had a higher SPAD value than the susceptible line in drought condition. Among the 20 different clones screened for drought tolerance, the higher chlorophyll index was found in VTLCH 4 and VTLCH 3 under stress condition. Due to imposed drought stress a reduction in chlorophyll stability index from 81.82 to 70.35 was observed. The genotypes, VTLCH 4 and VTLCH 3 showed more than 80 percent of the chlorophyll stability index and TNAUCC 2 and CCRP 5 recorded the lowest percentage of chlorophyll stability indices (73.13 and 73.07). Under water stress condition, VTLCH 4 and VTLCH 3 relatively experienced the highest chlorophyll stability index (79.80 and 78.67) indicating their drought tolerant nature. The chlorophyll stability index is considered as an important physiological factor to screen drought tolerance (Murthy and Majumder, 1962) [24].

Cocoa genotypes responded differentially under water deficit conditions for biochemical parameters. Estimation of NRase

activity in the present investigation revealed that NRase activity was significantly reduced under stress condition. Genotypes, VTLCH 4 showed higher enzyme activity (10.91 μ mol NO₂ g⁻¹ h⁻¹) followed by VTLCH 3 (10.77 μ mol NO₂ g⁻¹ h⁻¹) while the least nitrate reductase activity was observed in TNAUCC 2 (8.26 µmol NO2 g⁻¹ h⁻¹) followed by TNAUCC 7 (8.46 µmol NO₂ g⁻¹ h⁻¹) and VTLCH 1 (8.59 µmol NO₂ g⁻¹ h⁻¹) which were on par with each other. Among treatments, the plants imposed with 50 % field capacity registered lower enzyme activity (6.11) than 100 per cent field capacity (13.08). Under drought condition, VTLCH 3, VTLCH 4, VTLCH 2 and VTLCC 1 recorded a significantly higher nitrate reductase activity (7.23, 7.19, 6.63 and 6.63 µmol NO₂ g⁻¹ h⁻¹ respectively). The reduction of NRsae values under drought is associated with a high proline accumulation in drought tolerant genotypes (Matt and Pauli, 1965) [22]. Differential performance of genotypes for enzyme activity could be realized under water deficit condition. Among the 20 different clones screened for drought tolerance, it was found that NRase is higher with VTLCH 3 and VTLCH 4 under stress condition. Genotypic differences in nitrate reductase activity also reported in several other crops (Sinha et al., 1974; Reed and Hageman, 1980)^[37, 31].

The phenol content varied significantly between genotypes, water regimes and genotype water regime interactions. Genotypes, VTLCH 4 showed significantly higher phenol content (2.81mg g⁻¹) followed by VTLCC 1 (2.68mg g⁻¹) and VTLCH 3 (2.68mg g⁻¹) compared to the other genotypes. TNAUCC 5 (1.98mg g⁻¹) followed by TNAUCC 10 (2.06mg g⁻¹), TNAUCC 2 (2.07mg g⁻¹) and CCRP 5 (2.08mg g⁻¹) registered the least phenol content. With respect to water regimes, the stress condition enhanced significantly higher phenol content (2.94mg g⁻¹) than 100 per cent field capacity (1.58mg g⁻¹). Under 50% FC, VTLCH 4 showed its supremacy by recording higher phenol content (3.87mg g^{-1}) followed by VTLCH 3 (3.75mg g⁻¹) and VTLCC1 (3.5mg g⁻¹) ¹). The Accumulation of phenol content in water stress is a mechanism of drought adaptation (Hernández et al., 2000; Koskeroglu and Tuna, 2008; Venkatesan and Sridevi, 2009) [17, 20, 38]

The highest proline content was observed in VTLCH 4 $(514.63 \mu g g^{-1})$ and VTLCH 3 $(510.61 \mu g g^{-1})$ while the lowest value was observed in TNAUCC 2 (441.24µg g⁻¹). Under water stress condition, proline content substantially increased to 703.78 versus 247. 31 under 100 % field capacity. At 100 percent field capacity, CCRP 2 and VTLCH 2 recorded the highest proline content (259.61 and 259.60µg g⁻¹) compared to all the genotypes. Performance of the genotypes under drought indicated that VTLCH 4 and VTLCH 3 were superior as expressed higher proline significantly accumulation of 781.39µg g⁻¹and 776.46µg g⁻¹ respectively than any other genotypes. Proline accumulation during water stress is a drought adaptive mechanism (Kramer, 1983)^[21]. An increase in the proline content by water stress has been suggested as evidence of resistance to water stress (Gupta and Gupta, 1997)^[14]. Similar results were obtained in cocoa Balasimha (1982) [3], pepper (Nath et al., 2005) [25], coconut (Kasturi Bai and Rajagopal, 2000)^[18], wheat (Hamada, 2000) ^[15] and sorghum (Yadav et al., 2005) ^[40]. Abdellah et al. (2011) ^[1] reported that the increased proline content was in observed tolerant wheat cultivar by water stress (30 per cent FC) over control.

Epicuticular wax plays an important role in plant's ability to withstand water deficits and is known to increase due to stress (Baker, 1974; Bengston *et al.*, 1978) ^[2, 7]. A higher

epicuticular wax content was associated with drought tolerant accessions of cocoa (Balasimha, 1984)^[4]. The drought tolerant clones i.e. VTLCH 4, VTLCH 3 had a higher wax content $(0.37\mu g/cm^2)$ and $0.34\mu g/cm^2$) TNAUCC 5 clone sensitive to drought $(0.21\mu g/cm^2)$, which confirms that a

higher wax content is associated with drought tolerance. Shepherd and Wynne Griffiths (2006) ^[36] reported that increased cuticular wax content minimize the adverse effects of drought stress by reducing leaf transpiration and maintained stomatal conductance.

Table 1: Effect of irrigation regime on chlorophyll index (SPAD value) and Chlorophyll Stability Index (%) of cocoa genotypes

		Chlorophyll i	ndex (SPAD	Chlorophyll Stability Index (%)						
Genotypes (G)	Irrigation	n Regime (I)	M	Description of Control	Irrigation I	Maria				
	100 %FC	50 %FC	Mean	Percentage over Control	100%FC	50 %FC	Mean			
TNAUCC 1	37.69	33.09	35.39	12.20	88.42 (70.12)	70.62 (57.17)	79.52 (63.65)			
TNAUCC 2	36.52	29.90	33.21	18.13	79.58 (63.14)	66.67 (54.75)	73.13 (58.94)			
TNAUCC 3	35.72	30.20	32.96	15.45	87.34 (69.19)	68.69 (55.98)	78.02 (62.59)			
TNAUCC 4	38.20	33.03	35.62	13.53	82.34 (65.22)	66.68 (54.80)	74.51 (60.01)			
TNAUCC 5	36.41	31.21	33.81	14.28	81.47 (64.51)	65.47 (54.01)	73.47 (59.26)			
TNAUCC 6	35.35	28.80	32.08	18.53	78.74 (62.54)	69.94 (56.75)	74.34 (59.64)			
TNAUCC 7	37.51	31.51	34.51	16.00	78.67 (62.50)	68.10 (55.61)	73.39 (59.05)			
TNAUCC 8	34.69	29.59	32.14	14.70	79.56 (63.12)	68.13 (55.63)	73.85 (59.37)			
TNAUCC 9	33.81	28.59	31.20	15.44	80.42 (63.74)	67.68 (55.35)	74.05 (59.55)			
TNAUCC 10	37.31	31.33	34.32	16.03	76.01 (60.68)	69.29 (56.35)	72.65 (58.51)			
CCRP 1	40.31	35.78	38.05	11.24	83.85 (66.43)	74.04 (59.40)	78.95 (62.92)			
CCRP 2	38.91	34.81	36.86	10.54	80.45 (63.76)	72.65 (58.47)	76.55 (61.12)			
CCRP 3	38.77	32.63	35.70	15.84	82.22 (65.06)	69.41 (56.42)	75.82 (60.74)			
CCRP 4	36.11	31.61	33.86	12.46	79.67 (63.20)	70.27 (56.96)	74.97 (60.08)			
CCRP 5	36.79	31.49	34.14	14.41	78.43 (62.32)	67.70 (55.37)	73.07 (58.84)			
VTLCC 1	38.33	34.31	36.32	10.49	80.92 (64.10)	72.69 (58.49)	76.81 (61.29)			
VTLCH 1	34.52	30.23	32.38	12.43	79.50 (63.09)	69.68 (56.59)	74.69 (59.84)			
VTLCH 2	37.47	32.40	34.94	13.53	82.47 (65.32)	70.85 (57.34)	76.66 (61.33)			
VTLCH 3	40.91	38.21	39.56	6.60	87.67 (69.46)	78.67 (62.49)	83.17 (65.98)			
VTLCH 4	41.79	39.68	40.74	5.05	88.76 (70.41)	79.80 (63.28)	84.28 (66.85)			
Mean	37.36	32.42	34.89		81.82 (64.89)	70.35 (57.06)	76.09 (60.98)			
	G	Ι	GXI		G	Ι	G X I			
SE(d)	2.25	0.71	3.18		0.758	0.239	1.072			
CD (P=0.05)	4.48**	1.41**	NS		1.509**	0.477**	2.135**			
NS- Non Significant, * Significant, ** Highly Significant Figures in parentheses are arcsine transformed values										

Table 2: Effect of irrigation regime on Nitrate Reductase activity (µmol NO₂ g⁻¹ h⁻¹), Phenol (mg g⁻¹) and Proline (µg g⁻¹) of cocoa genotypes

No types (G)	Nitrate Reductase activity (μmol NO ₂ g ⁻¹ h ⁻¹) Irrigation Regime (I)			Phenol (mg g ⁻¹) Irrigation Regime (I)			Proline (μg g ⁻¹) Irrigation Regime (I)		
	TNAUCC 1	12.64	6.12	9.38	1.63	2.98	2.30	248.56	664.25
TNAUCC 2	11.42	5.10	8.26	1.45	2.68	2.07	232.72	649.75	441.24
TNAUCC 3	14.11	6.53	10.32	1.49	2.71	2.10	237.53	661.12	449.33
TNAUCC 4	12.61	5.73	9.17	1.67	2.59	2.13	246.00	689.78	467.89
TNAUCC 5	14.60	5.64	10.12	1.34	2.62	1.98	254.03	700.74	477.39
TNAUCC 6	13.72	5.63	9.67	1.57	2.93	2.25	241.82	721.33	481.58
TNAUCC 7	10.75	6.16	8.46	1.48	2.84	2.16	253.07	668.31	460.69
TNAUCC 8	13.24	6.34	9.79	1.65	2.96	2.31	238.94	679.70	459.32
TNAUCC 9	12.90	5.22	9.06	1.61	2.76	2.19	246.04	736.88	491.46
TNAUCC 10	13.91	5.36	9.64	1.49	2.63	2.06	248.94	693.66	471.30
CCRP 1	13.96	6.43	10.20	1.61	2.60	2.11	248.63	666.67	457.65
CCRP 2	14.46	6.44	10.45	1.81	3.14	2.48	259.61	744.93	502.27
CCRP 3	13.69	5.88	9.79	1.75	3.03	2.39	240.08	742.64	491.36
CCRP 4	13.25	6.16	9.71	1.45	2.96	2.21	248.60	703.22	475.91
CCRP 5	12.23	5.85	9.04	1.34	2.81	2.08	233.53	685.03	459.28
VTLCC 1	12.14	6.63	9.39	1.77	3.59	2.68	257.20	723.17	490.19
VTLCH 1	11.24	5.93	8.59	1.47	2.77	2.12	258.75	716.18	487.47
VTLCH 2	11.74	6.63	9.19	1.65	2.64	2.15	259.60	670.42	465.01
VTLCH 3	14.30	7.23	10.77	1.60	3.75	2.68	244.76	776.46	510.61
VTLCH 4	14.62	7.19	10.91	1.75	3.87	2.81	247.86	781.39	514.63
Mean	13.08	6.11	9.59	1.58	2.94	2.26	247.31	703.78	475.55
	G	Ι	GXI	G	Ι	GXI	G	Ι	GXI
SE(d)	0.170	0.053	0.241	0.027	0.008	0.0390	9.676	3.050	13.68
CD (P=0.05)	0.339**	0.107**	0.479**	0.0549**	0.0173**	0.077**	19.25**	6.08**	27.22**
S- Non Significan	t, * Significant,	** Highly Sigr	nificant						

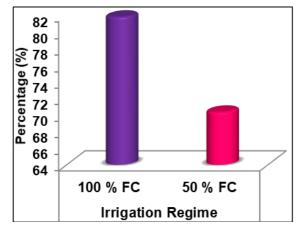


Fig 1: Effect of irrigation regime on Chlorophyll Stability Index (%) in cocoa

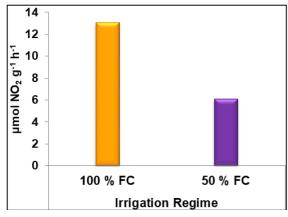
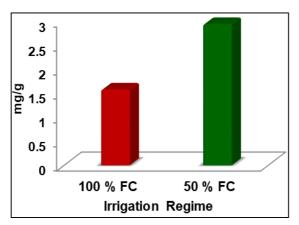


Fig 2: Effect of irrigation regime on Nitrate Reductase activity $(\mu mol NO_2 g^{-1} h^{-1})$ in cocoa



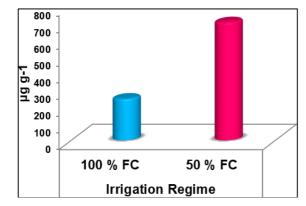


Fig 3: Effect of irrigation regime on phenol (mg g⁻¹) content in cocoa

Fig 4: Effect of irrigation regime on proline (μg g⁻¹) content in cocoa

Conclusion

Physiological and biochemical parameters were used as a predictor or marker for the indirect selection of drought tolerant genotypes at drought stressed conditions. VTLCH 3 and VTLCH 4 showed tolerance to drought due to chlorophyll stability and a greater accumulation of proline, phenols, NRase and epicuticular wax. The genotype with drought tolerance characteristics can be used in the future breeding programme.

Acknowledgment

The first author would like to thank M/s. Mondelez India Foods Private Limited for the financial support for carrying out this research work.

References

- 1. Abdellah A, Boutraa T, Alhejely A. The rates of photosynthesis, chlorophyll content, dark respiration, proline and abscicic acid (ABA) in wheat (*Triticum durum*) under water deficit conditions. International J Agric. Biol. 2011; 13(2):215-221.
- Baker EA. The influence of environment on leaf wax development in *Brassica oleracea* var. Gemmifera. New Phytol. 1974; 73:955-966.
- Balasimha D. Seasonal changes in nitrate reductase activity and other indicators of plant water stress in field cacao *Theobroma cacao* L. Plant Physiol. Biochem. 1982; 9:74-79.
- Balasimha D. Leaf growth and associated physiological changes in six cacao accessions under water stress. In: Proceedings of 5th Annual Symposium of Plantation Crops, Kasargod, 1984; 224-230.
- Balasimha D. Cocoa. In: Tree crop physiology Eds. Sethuraj MR, Raghavendra AS. Elsevier Science Publisher, Amsterdam, 1987; 263-285.
- Bates LS, Waldren RP, Teare ID. Rapid determination of proline under water stress studies. Plant and Soil. 1973; 39:205-07.
- Bengston C, Larsson S, Liljenberg C. Effects of water stress on cuticular transpiration rate and amount and composition of epicuticular wax content in seedlings of six oat varieties. Physiologia Plantrum (Copenhagen). 1978; 44(5):310-324.
- 8. Bray HG, Thorpe WV. Analysis of phenolic compounds of interest in metabolism. Meth. Biochem. Anal. 1954; 1:27-52.249.
- Brou YT, Climate, mutations socio-économiques et paysages en Côte d'Ivoire. Mémoire de synthèse des activités scientifiques présenté en vue de l'obtention de l'habilitation à Diriger des Recherches, Université des Sciences et Technologies de Lille, France, 2005: 21.
- Ebercon Blum A, Jordan WR. A rapid colorimetric method for epicuticular wax content of sorghum leaves. Crop Science. 1977; 17:179-180.
- Faghani Elham, Ramzan Ali Khavari-Nejad, Ghasem Hosseini Salekdeh, Farzaneh Najafi. Evaluation of Cuticular Wax Deposition, Stomata and Carbohydrate of Wheat Leaves for Screening Drought Tolerance. Advances in Environmental Biology. 2012; 6(13):4035-4040.
- 12. Farooq M, Wahid A, Kobayashi N, Fujita D, Basra SMA. Plant drought stress: effects, mechanisms and management. Agron. Sustain. Dev. 2009; 29:185 -212.
- 13. Ghaffari M, Toorchi M, Valizadeh M, Shakiba MR. Morpho-physiological screening of sunflower inbred

lines under drought stress condition. Turk. J Field Crops. 2012; 17(2):185-190.

- 14. Gupta SK, Gupta IC. Management of saline soils and water. Scientific Publisher, Jodhpur, 1997.
- 15. Hamada AM. Amelioration of drought stress by ascorbic acid, thiamine or aspirin in wheat plants. Indian J of Plant Physiology. 2000; 5(4):358-364.
- Hatier JHB, Gould KS. Foliar anthocyanins as modulators of stress signals. Journal of Theoretical Biology. 2008; 253(3):625-627.
- 17. Hernandez JA, Jimenez A, Mullineaux P, Sevilla F. Tolerance of pea Pisum sativum L to long term salt stress is associated with induction of antioxidant defences. Plant Cell Environ. 2000; 23:853-862.
- Kasturi Bai KV, Rajagopal V. Osmotic adjustment as a mechanism for drought tolerance in coconut *Cocos nucifera* L. Indian J Plant Physiol. 2000; 5(4):320-323.
- 19. Koloyereas AS. A new method of determining drought resistance. Plant Physiol. 1958; 33:232-233.
- 20. Koskeroglu S, Tuna AL. The investigation on growth and dome antioxidative enzymes of the maize *Zea mays* L. plant under salt and water stress. In: International meeting on soil fertility land management and agroclimatology, Turkey, 2008; 765-775.
- 21. Kramer PJ. Water deficits and plant growth. In: Water relations of plants Ed. P. J. Kramer. Academic Press, New York, 1983, 342-389.
- 22. Matt ASRE, Pauli AW. Trends in nitrate reductase and nitrogen fractions in young corn *Zea mays* L. plants during heat and moisture stress. Crop Science. 1965; 5:181-184.
- 23. Mohdrazi I, Kamil M, Yusoff C, Mahmood M. Growth, water relation, stomatal conductance and proline concentration in water stressed banana. Asian J Pl. Sci. 1992; 3(6):709-713.
- 24. Murthy KS, Majumder SK. Modifications of the technique for determination of chlorophyll stability index in relation to studies of drought resistance in rice. Current Sci. 1962; 31:470-471.
- 25. Nath AK, Kumari S, Sharma DR. *In vitro* selection and characterization of water stress tolerant cultures of bell pepper. Indian J Plant Physiol. 2005; 10:14-19.
- 26. Nicholas JC, Harper JE, Hageman RH. Nitrate reductase activity in soybeans. Effect of light and temperature. Plant Physiol. 1976; 58:731-735.
- 27. Panse VG, Sukhatme PV. In: statistical methods for Agricultural workers, ICAR, New Delhi, 1961, 55-56.
- 28. Peng S, Garcia FV, Laza RC, Sanico AL, Visperas RM, Cassman KG. Increased N-use efficiency using a chlorophyll meter on high-yielding irrigated rice. Field Crops Res. 1996; 47:243-252.
- 29. Ratnam R. Introduction of Criollo Cacao in the Madras State. South Indian Hort. 1961; 9:24-29.
- Ravindran PN, Menon MA. Laboratory screening of cocoa genotypes for drought tolerance. Planter Malaysia. 1982; 58:334-339.
- Reed AJ, Hageman RH. Relationship between nitrate uptake, flux, and reduction and the accumulation of reduced nitrogen in maize *Zea mays* L. In: Genotypic variation. Plant Physiol, Washington. 1980; 66(6):1179-1183.
- Sale JPM. Flushing and leaf growth of cocoa under controlled temperature conditions. J Hort. Sci. 1968; 43: 475-489.

- 33. Sale JPM. Flowering of cacao under controlled temperature conditions. J Hort. Sci. 1969; 44:163-173.
- Sale JPM. Growth, flowering, and fruiting of cacao under controlled soil moisture conditions. J Hort. Sci. 1970; 45:99-118.
- Sharma DK, Aravind Kumar. Free proline accumulation and yield of Indian mustard as influenced by water stress. Indian J Agron. 1991; 36:376-378.
- 36. Shepherd T, Wynne Griffiths D. The effects of stress on plant cuticular waxes. New Phytol. 2006; 171:469-499.
- 37. Sinha SK, Rajagopal V, Balasubramanian V. Nitrate reductase in wild and cultivated wheat's. Current Sci., Bangalore. 1974; 43(19):617-618.
- Venkatesan A, Sridevi S. Response of antioxidant metabolism to NaCl stress in the halophyte Salicornia Brachiata Roxb. J Phytol. 2009; 4:242-248.
- 39. Wood GAR, Lass RA. Cocoa, 6th Edition. Longman Group Limited, Longman House, New York, USA, 2001.
- 40. Yadav SK, Lakshmi NJ, Maheswari M, Vanaja M, Venkateswarlu B. Influence of water deficit at vegetative, anthesis and grain filling stages on water relation and grain yield in sorghum. Indian J Plant Physiol. 2005; 10: 20-24.